

Amaníta Domes Glamping tent expert

amanita-domes.com



PRODUCTS LUXURY GLAMPING DOME







GLAMPING

HOME OFF-GRID

GUESTHOUS

Glamping Dome Tent has an eye-catching and elegant look. It is easy to fully equipped with household facilities, and can be easily installed everywhere to provide a unique and comfortable living experience.

So it is widely used for resorts, glamping sites, campgrounds, hotels, Airbnb hosting and can also be used as a unique greenhouse.

The solid and safe structure, portable installation package, and sufficient accessories make Glamping Dome more and more popular these years.

We provide various size's glamping dome tents from 4m to 9m with sufficient add-ons and options. We also provide tailored and turnkey solutions to meet your individual needs and fit your budget.

MATERIALS & FEATURES

Struts

High-Quality Q235 Galvanized Steel ***Size:** 26×1.5mm or 32x2mm ***Surface:** White Baking Finish *with Stainless Steel Screws & Nuts

Fabric

High-Quality Fabric *Outer Cover: 850g/m2 Double-sided PVC Knife Coated Fabric. *Insulation Liner: 500g/m2 Thermal *Insulated Aluminum Foil Laminated Oxford Fabric

Door

High Quality Glass & Galvanized Steel **Materials:** 80 Double Glazed Aluminum Frame **Lockset:** Quality Lockset **Glass:** Tempered insulating glass 5+20+5mm

Furniture

Supplied by Top Supplier Wood: Rubberwood, Solid Wood Style: Scandinavian design Grade: 4-Star Hotel Grade

Working Temperature Range: -30 to +40 °C

Our dome tent has two-layer of cover fabric and insulation liner. it will be perfectly fitted in colder or hotter weather with the optional floor heating, air conditioning, fireplace, or other configurations.

Wind Load: 80-120km/h

Our glamping dome tent has a solid foundation and can withstand level 12 typhoons, with a snow load of 0.30kN/m.

Snow Load: 75kg/m2

The total static weight that can be supported over the entire dome is usually greater than any normal snow load it will have to support, as snow does not easily accumulate on a round roof.

Life Span: Frames 15+ years, covering fabric 8-10 years

The lifespan of a tent mainly depends on the performance of the cover tarpaulin, which is generally 8-10 years of life. Our cover fabric is tear-resistant, durable, waterproof, fire retardant, mold-proof, and anti-corrosion.

100% waterproof; flame retardant to DIN4102 B1, M2, CFM; UV resistant, tear-resistant, self-cleaning ability, etc. All the materials of our domes have passed the environmental testing of China.

amanita-domes.com / 2

DOMES SIZES & SPECIFICATIONS

We can produce geodestic domes from **diameters 3m to 10m** Below we list the most popular 5m-8m domes information. Do not hesitate to contact us in case you want to order a custom size. The domes can be used also for other purposes such as Yoga classes, events, workshops and more



	GD5	GD6	GD7	GD8
Diameter	5m / 16.4ft	6m / 19.7ft	7m / 23ft	8m / 26.2ft
Floor Area	19.60m ² / 210ft ²	28.26m² / 304ft²	38.48m² / 414ft²	50.24m² / 540ft²
Top Height	3m / 9.84ft	3.5m / 11.48ft	3.7m / 12.14ft	4m / 13.12ft
Struts Size(mm)	Φ26*1.6	Φ26*1.6	Φ26*1.6	Φ26*1.6 / Φ32*2
Capacity (for people sleeping)	1-2	1-2 with bathroom	2 adults + 2 kids for family	2 adults + 2 kids luxury suite, for family

Note: If you need a glamping dome with a diameter <5m or >8m, please contact our salesperson.

FLOOR PLAN LAYOUT DESIGN





GD5 - 20 M²

GD6 - 28 M²

GD7 - 38.5 M²

GD8 - 50 M² amanita-domes.com / 4

Note: You can create different layouts as you wish.

COVER COLOR OPTIONS



Please note: #1, 2, 3, 4, 7, 9 are commonly used colors and can be selected directly. Other colors will take time to customize so please consult our sales or engineers in advance before choosing them.

amanita-domes.com / 5

ACCESSORIES **& FURNITURE**



PVC CLEAR WINDOW

(CANNOT OPEN)







ROUND GLASS WINDOW

TRIANGLE GLASS WINDOW



SKYLIGHT & AUTO SUN

ROOF



INSULATION LINER





SOLAR EXHAUST FAN



CURTAIN AND RAIL



CHIMNEY



FIREPLACE / STOVE KIT



BATHROOM MODULE



Chair Table



Tea Table Sofa Chair



Dinner Chair 140cm Dinner Table



180cm Bed/Mattress 150cm Bed/Mattress 135cm Bed/Mattress 50cm Nightstand



80cm Stand



250cm Kitchenette 300cm Kitchenette

50' TV 120cm TV Table



Bathroom Module

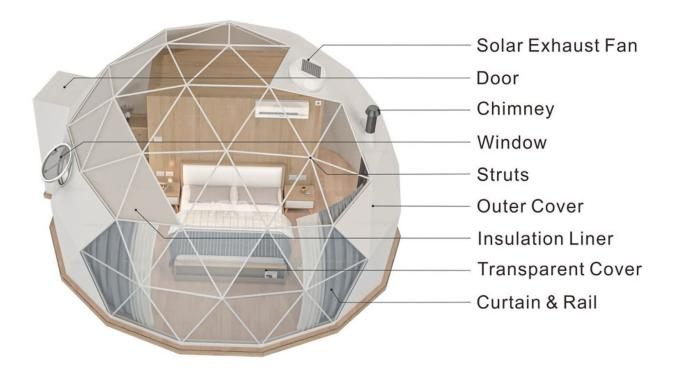
80cm Wardrobe 100cm Wardrobe



amanita-domes.com / 6




EXTERIOR DESIGN CUSTOM YOUR DOME



COMBO DOMES CUSTOMIZED GLAMPING

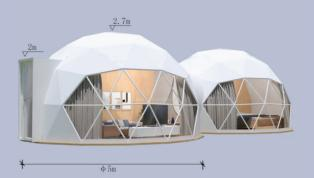
5m+4m customized glamping dome


5m+4m conjoined dome, a 5m dome as the living room and bedroom, and a 4m (or 3m) dome designed as a bathroom. They are connected to form a complete luxury dome suite, and even you can put a bathtub in it.



5m+5m customized luxury glamping dome

If you feel that the space of 5m+4m (or 3m) is not spacious enough, or you want more luxury, you can also connect two 5m domes to form an ultra-luxury family suite, which can include a living room area, bathroom, double bedroom, and small bedroom.









Central Portugal | +351-935787889 | amanitadomes@gmail.com

amanita-domes.com